

8 Mile Rain Garden


working with lots

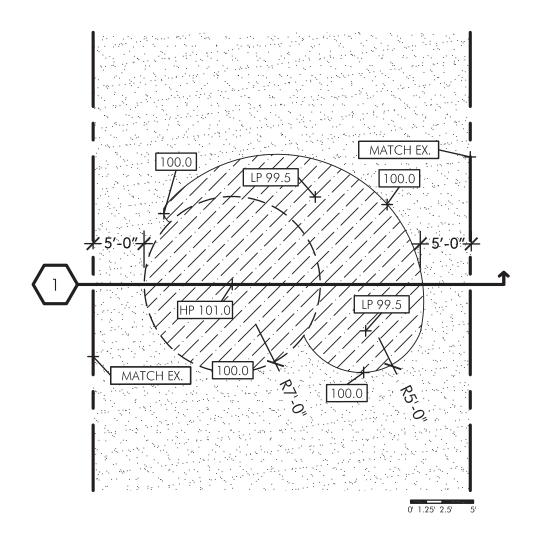
A FIELD GUIDE

 $\textbf{Image Source:} \ \textbf{Pat Dumas, "Ruby Throated Hummer in Bee Balm 1." 04 July 2010 via Flickr, CC BY-NC-SA 2.0.$

8 Mile Rain Garden Construction Plan

Design Notes It is the responsibility of the contractor to construct treatment in accordance with the published specifications of <u>Detroit Future City Field Guide to</u> Working with Lots. This information is available at www.DFC-lots.com The design intent is for balanced earthwork, so that all excavated soil may remain on site. If it is determined that rain garden excavation must be deeper than illustrated, adjust size of earthen mound to accommodate soil, maintaining 50% slopes and avoiding drainage onto adjacent property. If this cannot be achieved, contractor to remove excess soil and dispose of legally. Existing grade is assumed to be +100.0. Grades are relative and should be adjusted to work with the topography of the selected site. Locate rain garden 10' minimum from all structures and 5' from all paved surfaces.





Planting Plan Option 1 - Part Sun to Full Sun

Planting No	otes
1.	Verify plant species, and arrangement of rain garden plantings with owner prior to installation.
2.	Disperse Tulips within Geranium and Salvia plantings. Verify layout with owner prior to installation.
3.	All landscape beds to be covered with 3" of mulch.
Legend	

	•	

Property Line



Low Maintenance Turf

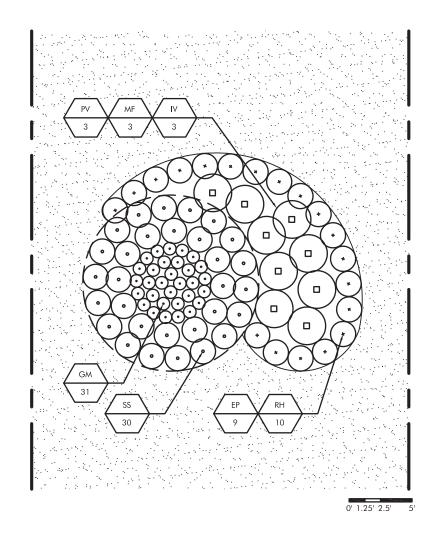


Mulch



Perennial

Plar	rt Lis [.]	t		
EP 9	Purple Coneflower	#3 Pot	1′ O.C.	
	7	Echinacea purpurea	#3 Pot	1 O.C.
GM	31	Wild Geranium	#3 Pot	1′ O.C.
GM		Geranium maculatum	#3 F01	1 0.0.
IV	3	Blue Flag Iris	#3 Pot	1.5′ O.C.
1 4	3	Iris virginica	#3 F01	
MF	3	Bee Balm	#5 Pot	1.5′ O.C.
MIF	3	Monarda fistulosa	#3 F01	1.5 O.C.
PV	3	Switchgrass	#5 Pot	1.5′ O.C.
FV	3	Panicum virgatum	#3 FOL	1.5 O.C.
RH	10	Black-Eyed Susan	#3 Pot	1′ O.C.
KH	10	Rudbeckia hirta	#3 FOL	1 O.C.
SS	S 30	May Night Salvia	#3 Pot	1′ O.C.
33		Salvia x sylvestris 'May Night'	#3 F01	1 0.0.
т	100	Assorted Tulips	Bulb	1′ O.C.
1	-	The second secon		



Planting Plan Option 2 - Part Shade to Full Shade

Planting No	tes
1.	Verify plant species, and arrangement of rain garden plantings with owner prior to installation.
2.	All landscape beds to be covered with 3" of mulch.
Legend	

Property Line

Low Maintenance Turf

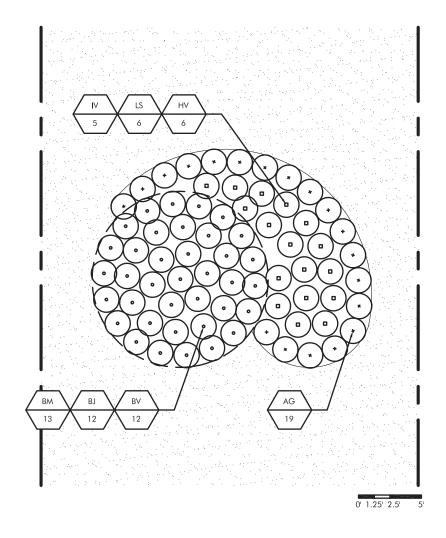


Mulch



Perennial

O.C.
O.C.
O.C.
1′ O.C.
O.C.
1′ O.C.
O.C.
1′ O.C.
1′ O.C.



8 Mile Rain Garden Details

Detail 1 - Rain Garden Section

A Proposed finish grade

D Soil fill using rain garden excavation

E Planting soil

C Existing subgrade

F Property line

