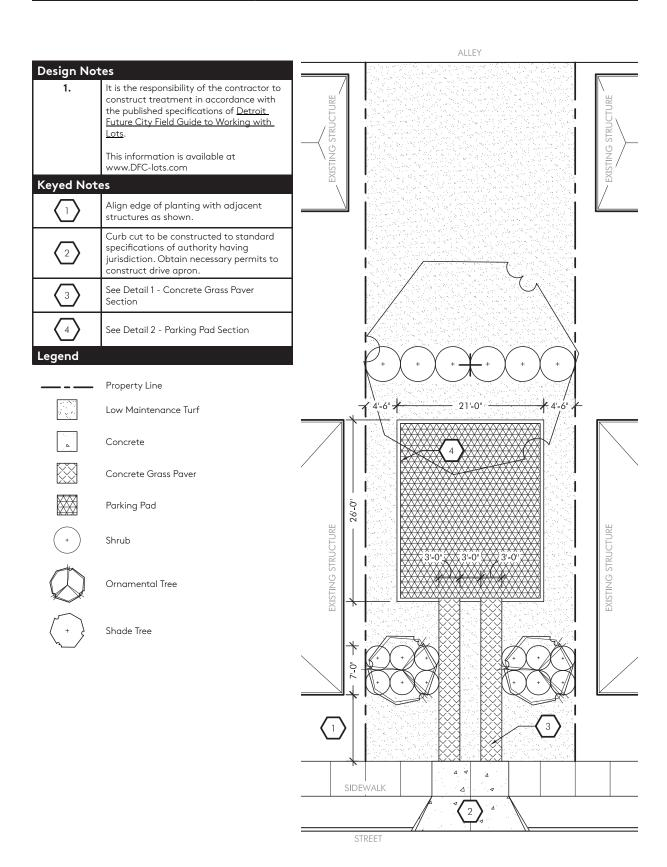


Front Parking Partner



 $\textbf{Image Source:} \\ \textbf{Immanuel Giel. "Rasenpflasterstein_1.jpg" 25 September 2007 \\ \textbf{via Wikimedia, Public Domain Public Domain Public Pomeration Properties of the State Pr$

Front Parking Partner Construction Plan



Front Parking Partner Planting Plan

Planting Notes			
1.		All planting beds to be covered with 3" of mulch.	
Plant List			
AG	2	Flame Amur Maple	12' Ht.
		Acer ginnala 'Flame'	B & B
CA	6	Ivory Halo Dogwood	#5 Pot
		Cornus alba 'Bailhalo'	
QC	1	Scarlet Oak	1.5" Cal. B & B
		Quercus coccinea	
RR	12	Knockout Rose	#5 Pot
		Rosa x 'Radtko'	
Legend			

Property Line

4 5 6

Low Maintenance Turf



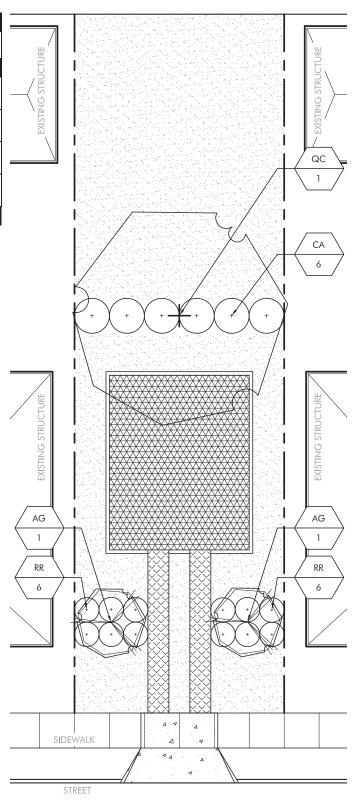
Shrub



Ornamental Tree



Shade Tree



Front Parking Partner Details

Detail 1 - Parking Pad Section

 $\langle A \rangle$

 8×8 pressure treated timber - 2 timber depth, stagger joints.

 $\langle B \rangle$

Finish grade

 $\langle c \rangle$

 $3/4^{\prime\prime}$ Dia. x 18" Round steel stake spaced 4' O.C., 2' from edge of timber.

 $\langle D \rangle$

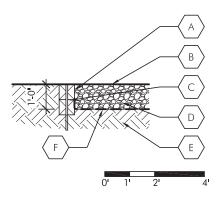
Compacted 6A washed stone

 $\langle E \rangle$

Existing soil

F

Geotextile fabric



Detail 2 - Concrete Grass Paver Section

A > C

Concrete grass paver, fill voids with planting soil.

Existing soil

 $\langle B \rangle$

Compacted 21AA crushed stone or concrete

E

Planting soil

 $\left\langle \mathsf{C}\right\rangle$

Geotextile fabric, turn up at edges

 $\langle \mathsf{F} \rangle$

2NS Leveling sand

