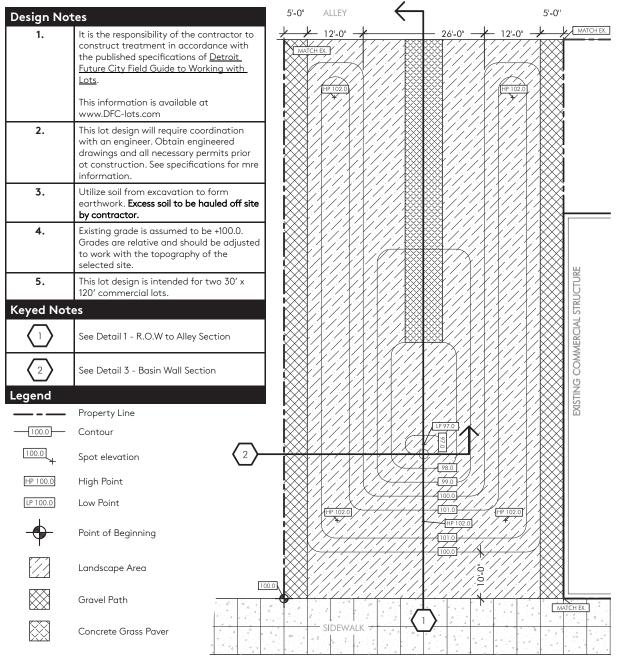








Snowmelter Construction Plan



STREET

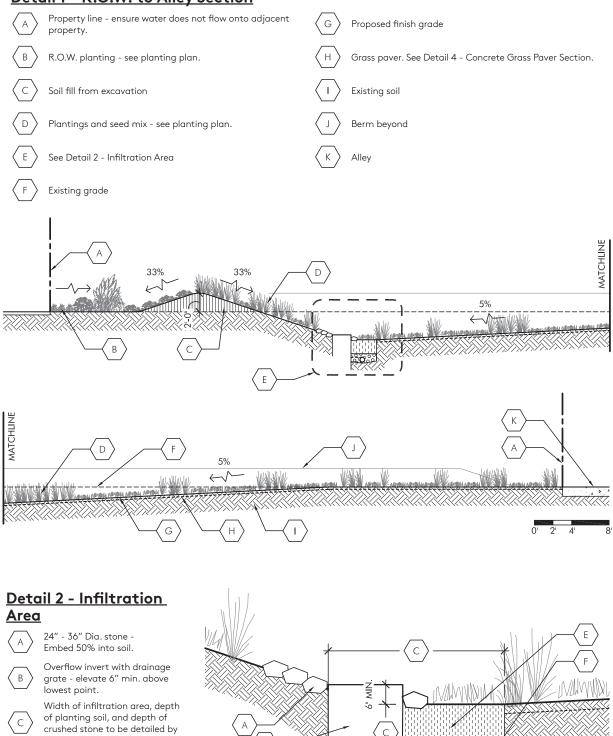
Snowmelter Planting Plan

Pla	nting N	Notes		
	1.	Sow seed in opening in conc paver.	rete gra	SS
	2.			
Pla	nt List	, ,		
СА	54	Karl Foerster Feather Reed Grass Calamgrostis acutiflora 'Karl Foerster'	#5 Pot	Space 2′ O.C.
D	500	Daffodils Narcissus	Bulb	Space 1' O.C.
н	41	Stella De Oro Daylily Hemerocallis x 'Stella De Oro'	#3 Pot	Space 1' O.C.
Р	4,200 SF	Detroit Basin Floor Mix for Wet Areas Seed Mix		
RA	58	Gro-Low Sumac Rhus aromatica 'Gro-Low'	#5 Pot	Space 5' O.C.
RR	12	Double Knock Out Rose Rosa x 'Radtko'	#5 Pot	Space 3' O.C.
SD	25	Double Play Artist Spiraea Spiraea japonica 'Galen'	#5 Pot	Space 3' O.C.
SG	25	Golden Princess Spiraea Spiraea japonica 'Golden Princess'	#5 Pot	Space 3' O.C.
SL	25	Lemon Princess Spiraea Spiraea japonica 'Lemon Princess'	#5 Pot	Space 3′ O.C.
Leg	end			
		Property Line Detroit Basin Floor Mix for Wet Areas seed mix		
(*	Shrub or Perennial		4,2

STREET

Snowmelter Details

Detail 1 - R.O.W. to Alley Section



С engineer. В Perforated drainage pipe. Consult engineer for С specification and size. Rain garden planting soil D 3/4" dia. clear crushed stone, or 0' .5 1 2 as specified by engineer

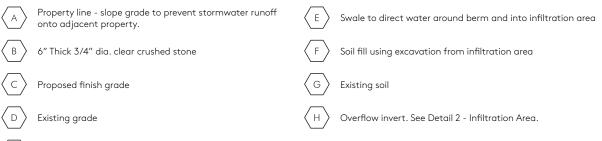
D

Е

F

Snowmelter Details

Detail 3 - Basin Wall Section



E \rangle Swale to direct water around berm and into infiltration area

